
# Willhem Willhem

#### **Participation**



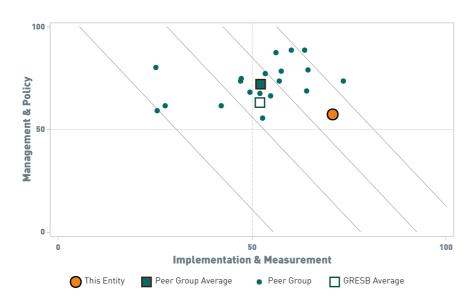
#### **Peer Group & Entity Characteristics**

Legal Structure: Non-listed
Sector: Residential
Region: Europe
Peers: 20

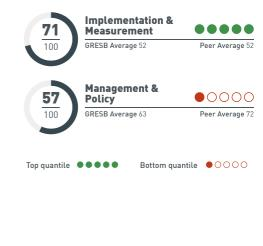




#### **GRESB Quadrant Model**



#### **GRESB Dimensions**



#### **ESG Breakdown**



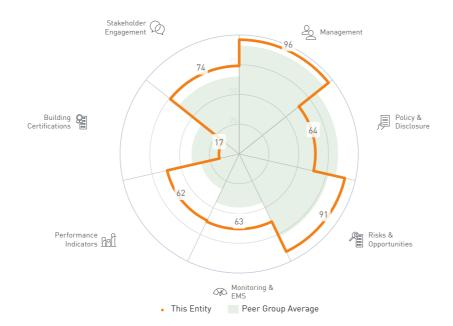
### Historical Trend



# Rankings

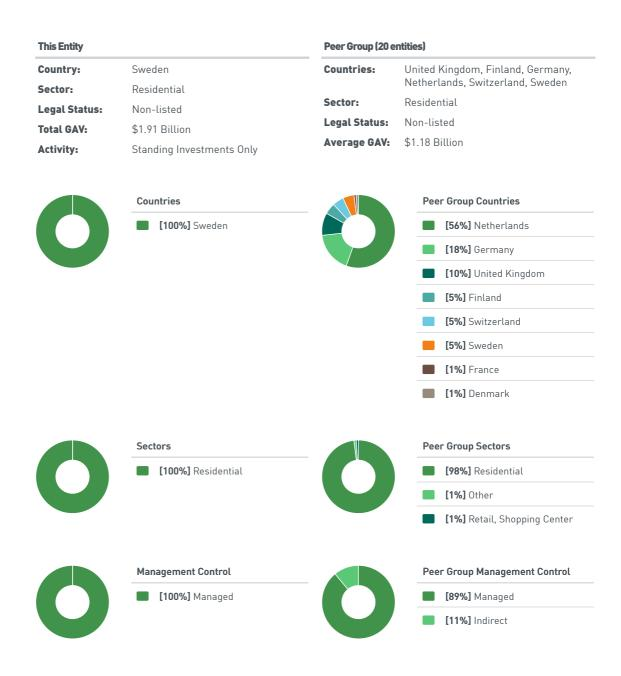


10% Improved



<b>Aspect</b> Weight in GRESB Score	This Entity	Peer Group		GRESB
Management 8.7%	96 -44	PEER 91 +13 AVERAGE	O Score	GLOBAL 77 48 AVERAGE
Policy & Disclosure	64 - 10	PEER 83 +14 AVERAGE	A Score	GLOBAL 66 +9 AVERAGE
Risks & Opportunities 11.6%	91 -19	PEER 77 -8 AVERAGE	- Frequency	GLOBAL 67 <sup>2</sup> 7 AVERAGE
Monitoring & EMS 9.4%	63 🕏	PEER 45 -3 AVERAGE	Preguency Score	GLOBAL 59 76 AVERAGE
Performance Indicators	62 %	PEER 33 46 AVERAGE	- Fred then Cy	GLOBAL 39 🚜 AVERAGE
Building Certifications 10.8%	17 1	PEER 40 +10 AVERAGE	Score Score	GLOBAL 34 75 AVERAGE
Stakeholder Engagement 25.3%	74 ₹1	PEER 65 +14 AVERAGE	- Score	GLOBAL 57 +10 AVERAGE

# Entity & Peer Group Characteristics



# Third Party Validation

Question		Data Review	
7.2	Organization's section in annual report	Externally <b>checked</b> by Ernst & Young	[ACCEPTED]
7.2	Organization's stand-alone sustainability report	Externally <b>checked</b> by Ernst Young	[ACCEPTED]
24.4	Energy consumption data reported	Externally <b>checked</b> by Ekosofia AB	[ACCEPTED]
25.3	GHG emissions data reported	Externally <b>verified</b> by Ekosofia AB	[ACCEPTED]
26.3	Water consumption data reported	Externally <b>checked</b> by Ekosofia AB	[ACCEPTED]
27.2	Waste management data reported	Not applicable	

# Reporting Boundaries

[Not provided]